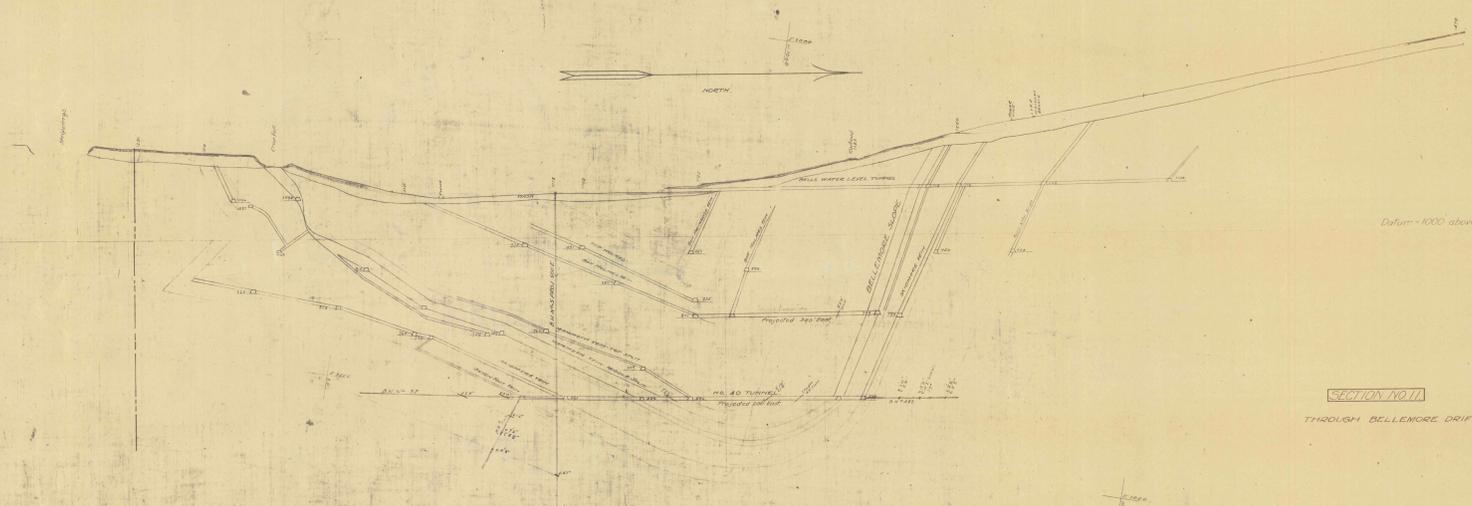




SECTION NO. 10
1200' EAST OF SAYRE SHAFT



SECTION NO. 11
THROUGH BELLEMORE DRIFT



SECTION NO. 12
1250' EAST OF BELLEMORE DRIFT



SECTION NO. 13
1200' EAST OF BELLEMORE DRIFT

CROSS SECTIONS
THROUGH
SAYRE COLLIERY
NUMBERS 7, 10, 11, 12, 13